

| HALL EFFECT SENSOR

MODEL 9970



Features

- Two standard output configurations (0-5 V ratiometric or 4-20 mA)
- Amp Superseal 1.5: 3 terminal connector
- Available with 12 active angle ranges from +/- 15 up to 360 degrees (in 30 degree increments) in a single output device
- Full 360 degree travel range provides versatility
- IP67 and IP69K package
- Uses non-contacting Hall effect technology
- Ideal for harsh environments such as steering and pedal position for off highway construction and agricultural vehicles as well as mining, marine and material handling equipment



Mechanical

Mechanical Travel	Continuous up to 360 degrees	
Mounting	50mm mounting centers	
Shaft	6mm shaft with flat and 2mm cross-drilled hole	
Terminations	3 terminal AMP Superseal Connector	
Housing	Glass Filled PBT	
Rotational Life	35 M cycles	

Electrical

Active Electrical Angle:	30 (+/- 15) degrees through 360 (+/- 180) degrees in 30 degree increments. Other angles available, consult factory.			
Output Function:	1) Analog ratiometric 10% to 90% 2) Current: 4-20 mA (3-wire)			
Resolution:	0.088 degrees (12-bit)			
Accuracy:	± 0.6% of Active Electrical Angle at room temperature			
Supply Voltage	5.0 V±0.25V DC for ratiometric 9-30 VDC for current 4-20mA			
Input Current	16mA maximum except for Current Loop option at 36mA max			
Protection	Overvoltage: 5V Input: 20VDC 9-30V Input: 70V per ISO 7637-2 Reverse Polarity Short Circuit			
EMC	200V/meter per ISO 11452-3 & EN61000-4-20			
ESD	8 kV per ISO 10605			

Page 1



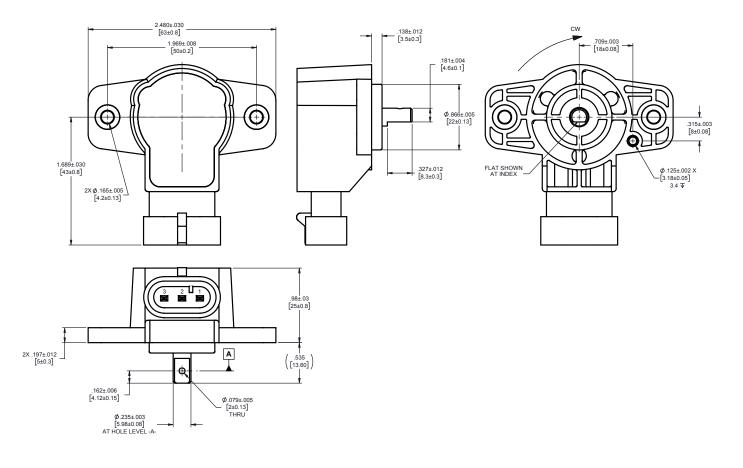
Environmental

Sealing	IP67 and IP69K per DIN 40050-9		
Vibration	10g rms 20 – 2000 Hz		
Humidity	95% RH @ 40° C		
Liquid Exposure	Salt water, cola, motor oil, ethylene glycol, paint, diesel fuel		
RoHS	Yes		
Operating Temperature	-40°C to +125°C		
Storage Temperature	-40°C to +125°C		



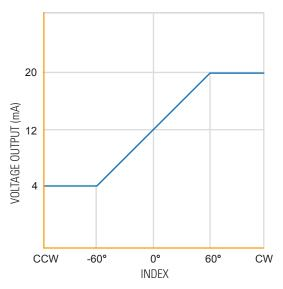
DIMENSIONS

Dimensions are in in[mm]



OUTPUT WAVEFORMS





EXAMPLE 9970-120-5A-SA

ACTIVE ELECTRICAL ROTATION (DEGREES)

0°

INDEX

60°

CW

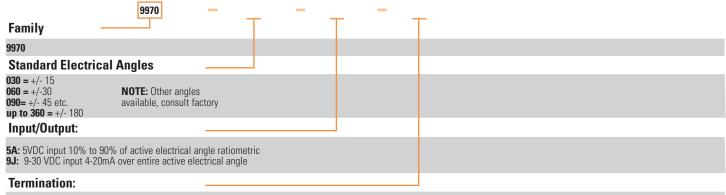
-60°

ACTIVE ELECTRICAL ROTATION (DEGREES)

ORDERING OPTIONS

Use this diagram to construct your model number.

CCW



SA: Single Output Amp Superseal 1.5 Series



PIN	FUNCTION
1	GROUND
2	SUPPLY
3	OUTPUT



CROSSOVER TABLE

BEI SENSO	RS	ELOBAU	HONEYWELL
9970 - XXX - 5A	- SA	424A06AXXX	RPNSXXXGC1A11X
9970 - XXX - 9J	- SA	424A02AXXX	RPNSXXXDD1A21X

These commodities, technology or software if exported from the United States must be in accordance with the Bureau of Industry, and Security, Export Administration regulations. Diversion contrary to U.S. Law is prohibited.

Specifications subject to change without notice.

Page 4

Sensata Technologies, Inc. ("Sensata") data sheets are solely intended to assist designers ("Buyers") who are developing systems that incorporate Sensata products (also referred to herein as "components"). Buyer understands and agrees that Buyer remains responsible for using its independent analysis, evaluation and judgment in designing Buyer's systems and products. Sensata data sheets have been created using standard laboratory conditions and engineering practices. Sensata has not conducted any testing other than that specifically described in the published documentation for a particular data sheet. Sensata may make corrections, enhancements, improvements and other changes to its data sheets or components without notice.

Buyers are authorized to use Sensata data sheets with the Sensata component(s) identified in each particular data sheet. HOWEVER, NO OTHER LICENSE, EXPRESS OR IMPLIED, BY ESTOPPEL OR OTHERWISE TO ANY OTHER SENSATA INTELLECTUAL PROPERTY RIGHT, AND NO LICENSE TO ANY THIRD PARTY TECHNOLOGY OR INTELLECTUAL PROPERTY RIGHT, IS GRANTED HEREIN. SENSATA DATA SHEETS ARE PROVIDED "AS IS". SENSATA MAKES NO WARRANTIES OR REPRESENTATIONS WITH REGARD TO THE DATA SHEETS OR USE OF THE DATA SHEETS, EXPRESS, IMPLIED OR STATUTORY, INCLUDING ACCURACY OR COMPLETENESS. SENSATA DISCLAIMS ANY WARRANTY OF TITLE AND ANY IMPLIED WARRANTIES OF MERCHANTABILITY, FITNESS FOR A PARTICULAR PURPOSE, QUIET ENJOYMENT, QUIET POSSESSION, AND NON-INFRINGEMENT OF ANY THIRD PARTY INTELLECTUAL PROPERTY RIGHTS WITH REGARD TO SENSATA DATA SHEETS OR USE THEREOF.

All products are sold subject to Sensata's terms and conditions of sale supplied at www.sensata.com SENSATA ASSUMES NO LIABILITY FOR APPLICATIONS ASSISTANCE OR THE DESIGN OF BUYERS' PRODUCTS. BUYER ACKNOWLEDGES AND AGREES THAT IT IS SOLELY RESPONSIBLE FOR COMPLIANCE WITH ALL LEGAL, REGULATORY AND SAFETY-RELATED REQUIREMENTS CONCERNING ITS PRODUCTS, AND ANY USE OF SENSATA COMPONENTS IN ITS APPLICATIONS, NOTWITHSTANDING ANY APPLICATIONS-RELATED INFORMATION OR SUPPORT THAT MAY BE PROVIDED BY SENSATA.

Mailing Address: Sensata Technologies, Inc., 529 Pleasant Street, Attleboro, MA 02703, USA.

CONTACT US

Americas

+1 (800) 350 2727 sensors@sensata.com **Europe, Middle East & Africa** +33 (3) 88 20 8080 position-info.eu@sensata.com

Asia Pacific

sales.isasia@list.sensata.com China +86 (21) 2306 1500 Japan +81 (45) 277 7117 Korea +82 (31) 601 2004 India +91 (80) 67920890 Rest of Asia +886 (2) 27602006 ext 2808